York Building Sign Program





Be Visible

No advertising medium is as cost effective as on-premise illuminated signs. You are missing a sure bet if there isn't at least one at your location, 24 hours a day, to tell your community that you are a York[®] Dealer. Constructed from rugged, solar grade polycarbonate plastic faces and strong aluminum cabinets, your sign will look smart for a long time to come. All signs meet building standard code requirements, are warranted and carry U.L. and union labels.

OUTDOOR SIGN PROGRAM

Introducing our Illuminated 24-Hour Salesman!

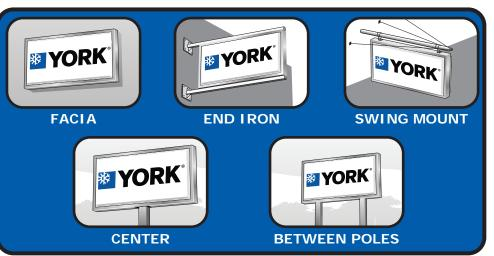
The Basic 3' x 6' York Sign



Sign Types

► Single Face Wall Mount

- ► Double Face Swing Mount
- ► Double Face, Center-Pole Mount
- ► Double Face, Between Pole Mount
- ► Double Face, End Iron Mount



Mounting Kits

Use this sign alone or in combination with any of the dealer

name panels. A handsome addition

to your building day and night.

Sign mounting hardware is usually supplied by the sign installer. However, hardware kits may be obtained and are furnished at a cost as a convenience.

Kit A:

Swing mounting kit includes mast arm, lags, turn-buckles, cables & mast.

Exterior math plate for center-pole mountings included with center-pole mount signs.


NOTE: Order signs directly from Dualite Sales and Service Inc.

Be Versatile

Choose the best combination for your location. Several size options and mounting systems give you the flexibility you need to make your signs work for you.

Don't Forget Your Name

Your name is important! The imprint panels shown are with your dealer name applied in black vinyl letters at the factory, in large, readable letters. Be sure to specify your dealer name to be imprinted on your sign.




4' x 6' Sign

This is the most popular in the industry. Your name is imprinted in the 1ft. by 6ft. section at the bottom of the sign.

5' x 6' Sign

If you have a long name or if you want your name in large letters, this is the sign for you!



Letter Sizes & Amounts for Imprinting

Letter Size:

<u>8", 6" & 4 ½"</u>

All imprints are calculated by the computer to fill the available area.

<u>4' x 6' x ½" Sign:</u>

1 Line available - Height of imprinted area is 5".

5' x 6' x ½" Sign:

2 Lines available - Height of imprinted area is 17".

MODULAR PANEL SIGN

Perk up your outside area in a hurry with the Modular Panel System. You can have up to 66 square feet of prime advertising space when you use the YORK Logos at each end of the panel. There's plenty of room for your business name. (Available in wall mount configuration only.)

The length of the imprint will determine the height-imprints should be brief and concise. We do not recommend area codes due to continuing changes.



SHIP TO:			
	Address: State:		
	Telephone: ()		OUTDOOR SIGN PROGRAM
			Distributors Only
BILL TO:	Name:		Mail or FAX Order Form To: Order entry dept.
	Address:		DUALITE SALES & SERVICE, INC. P.O. Box 632970, Cincinnati, OH 45263-2970
	City: State:		
	Telephone: ()		**Use Swing Mounting Kit - 501.62-PM1CKA SF = Single Face / DF = Double Face
	Authorized Signature:		
	TERMS OF SALE		All items shipped common carrier freight collect.
	Days Net. Five percent (5%) penalty on unpaid balance for ever tes are not paid within 60 days, subsequent orders will be paid		Dealers Should Mail This Completed Form To Their Distributor

Please visit website for up-todate pricing.

www.dualite.com

Username: 100000605 Password: ductedsystemsdealer

	SIZE / DESCRIPTION OF ITEM		
	3' x 6' Logo Panel (Unpacked)		
Carton for Shipping (1 or 2 per)			
3' x 6' Single Face Wall Mount			
	3' x 6' Double Face Swing Mount Sign		
	3' x 6' Double Face End Iron Mount Sign		
	3' x 6' Double Face Between Pole Mount Sign		
	3' x 6' Double Face Center Pole Mount Sign 1BC/HWL		
	4' x 6' Single Face Wall Mount		
4' x 6' Double Face Swing Mount Sign**			
	4' x 6' Double Face End Iron Mount Sign		
	4' x 6' Double Face Between Pole Mount Sign - Hinged		
	3' x 6' Double Face Center Pole Mount Sign 1BC/HWL		
	(4' x 6' Sign Consists of 3'x 6' Logo Face and 1' x 6' Dealer Name Face)		
	5' x 6' Single Face Wall Mount		
	5' x 6' Double Face Swing Mount Sign**		
	5' x 6' Double Face End Iron Mount Sign		
	5' x 6' Double Face Between Pole Mount Sign - Hinged		
	5' x 6' Double Face Center Pole Mount Sign 1BC/HWL		
	(5' x 6' Sign Consists of 3'x 6' Logo Face and 2' x 6' Dealer Name Face)		
	3' x 12'0-1/2" Single Face Wall Mount Sign		
	(3' x 12'0-1/2" consists of left Logo 3' x 6' panel and right 3' x 6' dealer imprint panel)		
	3' x 14'0-1/2" Single Face Wall Mount Sign		
	(3' x 14'0-1/2" consists of left Logo 3' x 6' panel and right 3' x 8' dealer imprint panel)		
	3' x 16'0-1/2" Single Face Wall Mount Sign		
	(3' x 16'0-1/2" consists of left Logo 3' x 6' panel and right 3' x 10' dealer imprint panel)		
	3' x 6'0-1/2" Single Face Wall Mount Sign – Dealer Only		
	3' x 8'0-1/2" Single Face Wall Mount Sign – Dealer Only		
	3' x 10'0-1/2" Single Face Wall Mount Sign – Dealer Only		
	1' x 6' Dealer Imprint Panel		
	2' x 6' Dealer Imprint Panel		
	3' x 6' Dealer Imprint Panel		
	3' x 8' Dealer Imprint Panel		
	3' x 10' Dealer Imprint Panel		
	Optional Hardware: 6' Divider Bar (each)		
	Optional Hardware: Swing Mount Hardware Kit with Boom Pole – Kit A (each)		